

# MLT MAGNETOSTRICTIVE LEVEL TRANSMITTER

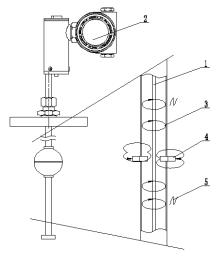
#### Summary

MLT Magnetostrictive level transmitter is mainly designed and developed based on the principle of magnetostriction. It is a modern high-precision liquid level measuring instrument that integrates the advantages of high measurement accuracy, fast response, good reliability, long life, and exquisite structure. MLT Magnetostrictive level transmitter will transform liquid level into 4~20mA two wire standard signal output, and at the same time with HART communication protocol, which can meet various industrial field requirements. The products are widely used in petroleum, chemical, metallurgical, food and other fields.



## **Operating Principle**

The core of MLT type magnetostrictive level transmitter is the sensor, and the core of the sensor, the magnetostrictive wire, is made of rare earth super magnetostrictive material, which is known as "black earth gold" in the modern industry. It has the advantages of high strain value and strong electric (magnetic) mechanical wave conversion ability, which can transform small magnetic field vector changes into mechanical waves. The working principle is: there is a tensioned magnetostrictive wire (1) inside the sensing tube, and the sensor circuit emits current pulses (2)



along the magnetostrictive wire, thereby forming a circular magnetic field around the magnetostrictive wire (3) There is a set of permanent magnets (4) inside the float, whose magnetic field makes the magnetostrictive wire magnetize in the axial direction. When the two magnetic fields are superimposed, a torsional pulse (5) will be generated at the position of the float. The pulse is transmitted to both ends along the magnetostrictive line, one end is transmitted to the top of the sensor tube, received by the sensor circuit, and the other end is transmitted to the bottom of the sensing tube. The time difference between the start pulse



and the return pulse is measured to determine the float position.

#### **Technical Parameters**

Power Supply: 24V DC Output Signal:4 ~ 20mA+HART Range: 200mm ~ 6000mm Probe diameter:  $\Phi 12mm$ Nominal Pressure:  $\leq 11.0MPa$ Medium Temperature:  $-40^{\circ}C \sim +160^{\circ}C$ Ambient Temperature:  $-40^{\circ}C \sim +70^{\circ}C$ Accuracy:  $\pm 2$  mm Resolution: 1 mm Min. Density Difference: 0.45g/cm3Wetted Material: 316L or as customer requirement Process Interface: Thread interface, standard flange (as customer requirement) or others Electrical Interface: M20×1.5 (female thread) or as customer requirement Explosion-proof: Ex ia IIC T5/T6 Ga; Ex d IIC T1 ~ T5/T6 Gb IP Rating: IP66

#### Model Selection Table

Model	Code			Contents
MLT-				Magnetostrictive Level Transmitter
	Probe			
	material			
	1			316L
	2			Others
		Signal		
		Output		
		S		Level measurement
		J		Interface measurement
			Process	
			connection	



1		Threaded top mounted ( $\geq$ 11/2")
2		Flanged top mounted (≥DN50)
3		With chamber (Top mounted)
4		With chamber (Side-bind)
		Transmitter (For use with magnetic
5		level gauge)
	Explosion-proof	
	type	
	i	Intrinsic safety
	d	Flameproof

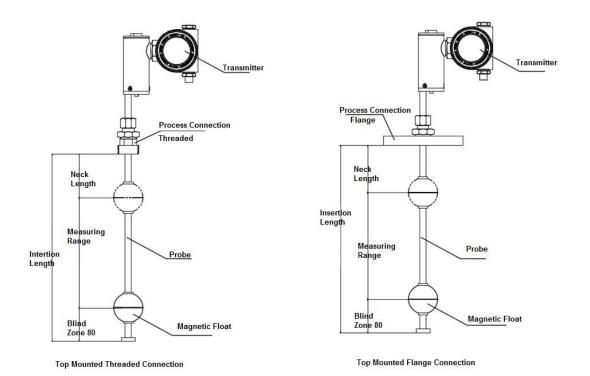
### Example

MLT-1S3d

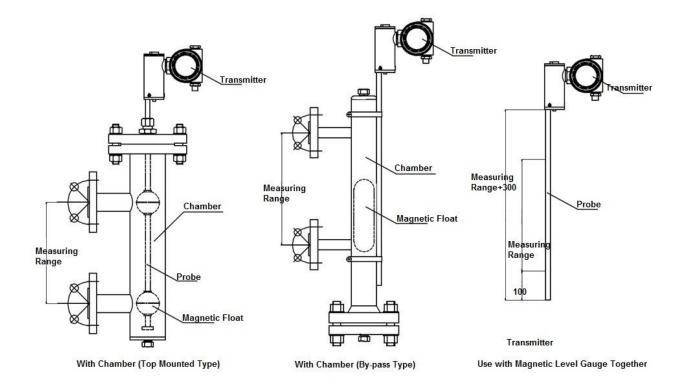
MLT Type magnetostrictive level transmitter, probe material is 316L, level measurement, with chamber (top mounted type), flameproof type.

## **Outline Drawing and Installation**

See the figures below for structure and size







## **Ordering Information**

- Select according to model selection table
  Medium name and density
  Operating pressure and temperature
- Wetted material
  Measuring range
  Flange standard